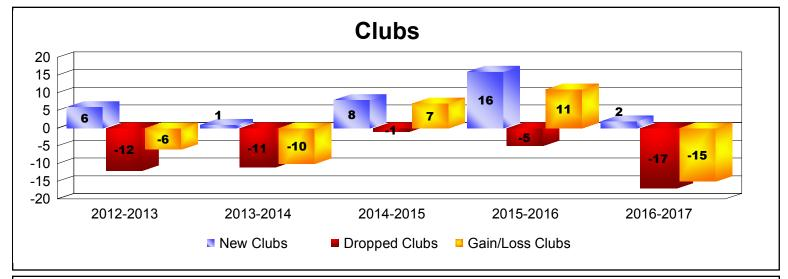
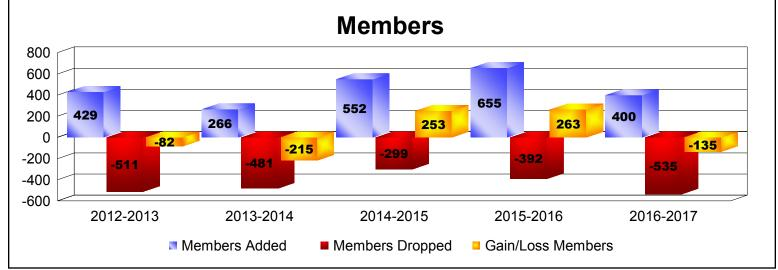
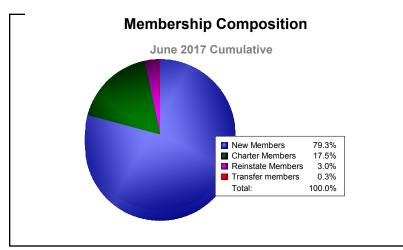
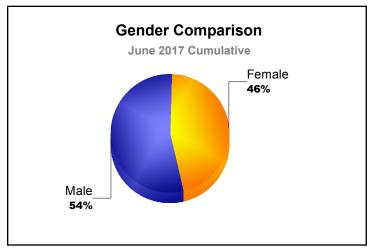
District 301A2 As of June 2017 Cumulative

Year	New Clubs	Dropped Clubs	Gain/ Loss Clubs	New Members	Charter Members	Reinstate Members	Transfer Members	Total Member Added	Total Members Dropped	Gain/ Loss Members
2012-2013	6	-12	-6	257	124	47	1	429	-511	-82
2013-2014	1	-11	-10	151	49	64	2	266	-481	-215
2014-2015	8	-1	7	279	224	46	3	552	-299	253
2015-2016	16	-5	11	267	370	15	3	655	-392	263
2016-2017	2	-17	-15	317	70	12	1	400	-535	-135
Average	7	-9	-3	254	167	37	2	460	-444	17









MBR0065 Page 1 of 1 7/21/2017 12:50:07PM